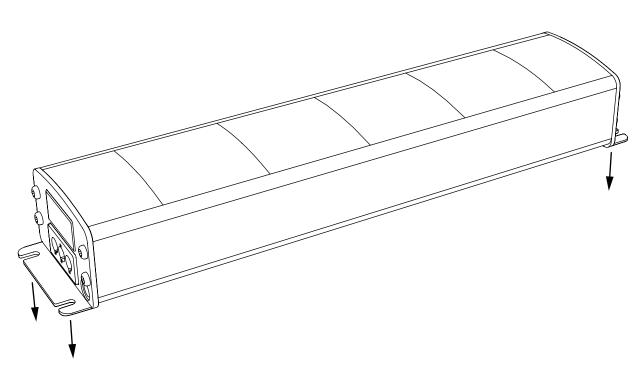


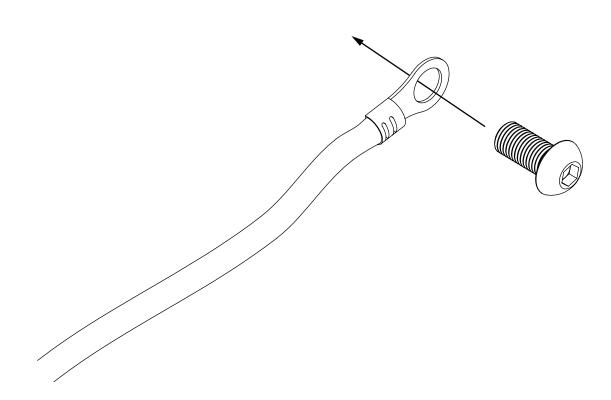
Cleaning Guidelines: Only use non-solvent based cleaner Do not wet power sockets





Attach unit to surface if needed via 4 alignment holes.





Where applicable, screw earth lead to terminal.

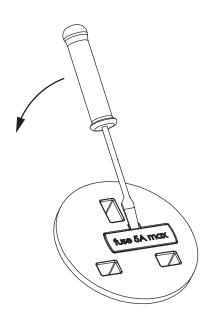


Fuse - Fuse Changing O & M Manual

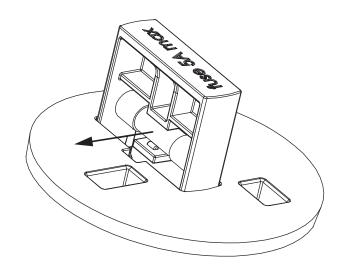
Cleaning Guidelines: Only use non-solvent based cleaner Do not wet power sockets

(1)

Unplug unit. Remove fuse holder with screwdriver or similar.



 $\left(2\right)$



Fully open fuse holder and remove fuse. Replace with new fuse.



Push closed until fuse holder clicks into place.

